Engineering progress Enhancing lives

TOTAL70 window & door system

Offering a range of styles and colours crafted for efficiency and performance.

Stylish. Secure. Sustainable.

Windows. Reinvented for modern life. www.rehau.com/au.en/windows-and-doors-systems



Windows.

At REHAU we engineer progress and are dedicated to enhancing the lives of our customers throughout the world. Together we redefine what's possible every day as the world's leading company in polymer solutions and beyond.



Reinvented for modern life.

N/

Benefits without compromise

Energy-saving, noise reduction, security and sustainability with REHAU TOTAL70.

For over 70 years, REHAU have been engineering progress and enhancing lives. Our objective has always been clear: to make your life better. The TOTAL70 window and door system helps make your customers' homes healthier, safer and more comfortable.

The TOTAL7Oc system is available with a co-extruded profile made up of 75% post-consumer waste. It boasts severe weather performance credentials and unparalleled technical, thermal and noise reduction efficiency.

REHAU TOTAL70 is also compatible with Slinova.





UK produced profile



Established brand



Sustainability

Support for fabricators and installers



Fit & forget







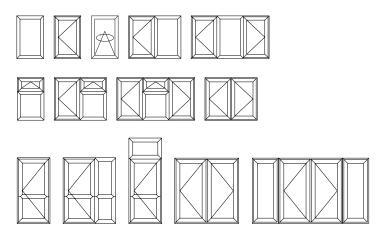
Versatility & style

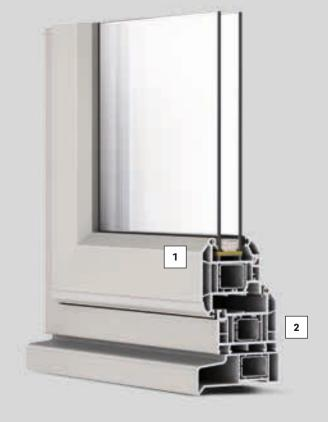
TOTAL70c - our original and most popular

Our chamfered system is simple yet elegant, helping to create beautiful contemporary frames for your home.

Systems are available in a range of window styles including French and casement windows, tilt & turn windows and bay and bow windows. A choice of door styles from residential to tilt/slide patio doors and French doors is also available.

TOTAL70 casement windows and door styles and shapes







The original window system from REHAU

TOTAL70 offers enhanced aesthetics as well as superior fabrication and performance throughout.



Ancillary profiles

A large range of ancillary profiles including sills, weather rails, head drips, baypoles, couplers and frame extensions, are compatible across the entire REHAU TOTAL70 range.

Multi-chamber profiles

The REHAU TOTAL70 range includes profiles with 5 chambers for improved thermal efficiency without compromising on structural capability.

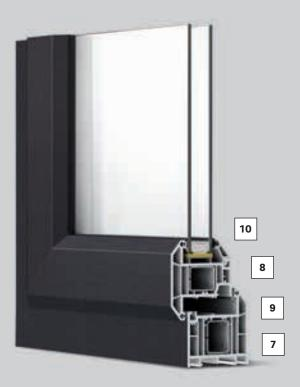
Integral gasket

REHAU TOTAL70c profiles are supplied with gaskets already integrated into the profile.

Easy glazing

REHAU's single-leg glazing beads and retention detail guarantees on-site glazing is easy and secure when fitted.





- 1 70mm deep window and door system
- 2 Multi-chamber profile
- 3 Integral gasket
- 4 Easy glazing
- **5** 3mm outer wall thickness

- 6 Chamfered frame style
- 7 Hardware fixed into steel
- 8 Central eurogroove position
- 9 Steel reinforcement larger sized elements
- **10** Up to 44mm glazing

Surface finish

REHAU is renowned for its quality, demonstrated with a high gloss surface finish that provides a longlasting appearance with little or no maintenance.

Larger reinforcement chamber

To allow additional strength/rigidity when necessary, a larger reinforcement chamber enables a range of galvanised steels to be inserted for optimum performance.

Low threshold

REHAU TOTAL70 doors also offer low thresholds specifically for wheelchair access, complying with Building Regulations.

Positive friction-stay location

To reduce the strain on screws and hinges, positive friction-stay location is added for improved performance.

Hardware fixed into steel

If required, the hardware used on REHAU TOTAL70 profiles can be fixed into the steel reinforcement on both sash and frame. This allows for improved technical performance and superior security levels.

What you can offer your customers





the elements.

Enhanced Security TOTAL70 windows and doors are PAS24 security accredited which gives the homeowner an added level of security.



A Energy efficiency rating Choosing TOTAL70 helps the homeowner to become more efficient and save money on their heating bills.

B



Virtually maintenance free Timber windows

require annual maintenance to ensure they are kept looking good - with TOTAL70 the homeowner can spend more time with their family.



Noise reduction Every one needs a good nights sleep and TOTAL70 offers exceptional noise reduction.

It's all about colour, choice and style

A rich spectrum of colour options present you with a range to suit any home.

The Contemporary Collection





Elephant Grey



(Smooth)

The Timeless Collection



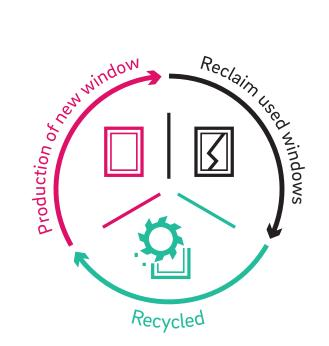
Simply White





Sustainability

As a manufacturer, REHAU is conscious of the impact their actions have on people and the environment. The use of recycled materials is one of REHAU's strategic objectives and we are committed to supporting that objective by leading change in attitudes and accessibility of recycling.



In 2014, recycling business PVCR Ltd was welcomed into the REHAU group and has since benefited from significant investment in its recycling equipment. This has enabled the processing of over 13,000 tonnes of post-consumer windows and doors per year.



This document is protected by copyright. All rights based on this are reserved. No part of this publication may be translated, reproduced or transmitted in any form or by any similar means, electronic or mechanical, photocopying, recording or otherwise, or stored in a data retrieval system. © REHAU PTY Ltd East Tamaki Auckland email: Sales.nz@rehau.com